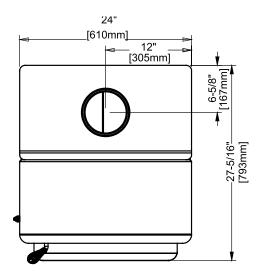
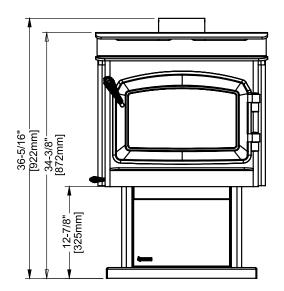


Wood Stoves

S2400 Medium Step Stove



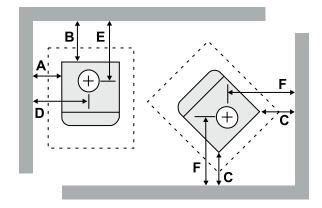




Minimum Clearance To Combustible Materials

Please read the section below carefully as clearances depend on whether the airmate or the rear heat deflector is installed on the stove.

Measurements "From Unit" are from the top plate of the stove to a side wall or to a corner, and from the rear heat shield to a back wall.



Residential Installation "C" Vent (Single Wall)								
Unit	From Unit		From Corner		From Vent centerline			
	А	В	С	D	E	F		
S2400	16"	11"	6"	28"	17.5"	19"		



S2400 Wood Stove

Residential Close Clearance (To be installed with required pipe components) When the stove is installed as a close clearance residential unit, a listed double wall connector is required from the stove collar to the ceiling level.

Unit	From Unit		From Corner		From Vent centerline	
	А	В	С	D	E	F
S2400	15"	5.5"	4"	27"	12"	17"

Mobile Home Close Clearance (To be installed with required pipe components) "C" Vent single wall pipe is not approved for Mobile Home installations. (Refer to mobile home instructions.)								
Unit	From Unit		From Corner		From Vent centerline			
	А	В	С	D	E	F		
S2400	15"	5.5"	4"	27"	12"	17"		

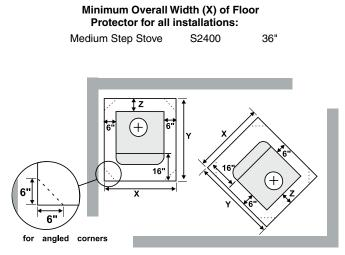
Minimum Alcove Clearance To Combustible Materials

Regency Freestanding models have been alcove approved and must be installed with a listed double wall connector to the ceiling level.

Note: Minimum alcove ceiling height - 84" Maximum depth of alcove - 36"



A combustible floor must be protected by a non-combustible material (like tile, concrete board, or certified to UL-1618 or as defined by local codes) extending beneath the heater and a minimum of 6" from each side and minimum 16" from the front face of the stove and minimum 6" (or the rear clearance to combustibles whichever is smaller) from the rear of the stove.

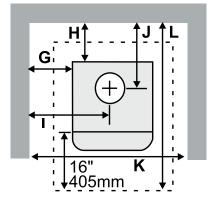


* US measurements shown

NOTE: In Canada, floor protection must extend 18" to the front and 8" to each side of the stove.

Minimum Overall Depth (Y) of Floor Protector									
Unit	Reside "C" V		Residential Close Clearance		Mobile Home Close Clearance		Alcove		
	Y	Z	Y	Z	Y	Z	Y	Z	
S2400	46"	6"	45"*	5"	45"	5"	45"*	5"	

*The rear clearance to combustibles is less than 6" (152mm), for corner installations the rear corners may be angled to take advantage of the closer clearances.



Unit	From Unit		From cente	Vent erline	Min. Width	Min. Hearth to Rear Wall	
	G	Н	I	J	К	L	
S2400	15"	5.5"	27"	12"	54"	48"	